# LIVEN. The New Classic.

# Liven

The LIVEN is the crown jewel in Bristol's range of executive office chairs.

It's not just a functional masterpiece that has an ideal blend of modern elegance and comfort, but a sophisticated statement for the discerning few that not only sit on the most important chair within empires they have built.

For big dreamers who are intensely passionate and fearless. An iconic personality that is bold and confident and demands the best and the finer things in life. He is the modern gentlement who knows only extraordinary thinking will change the world in epic ways.







Design Team, Albott Design Studio





Its appearance is all about classical design and clean lines. The uncompromisingly level of details and comfort is what set the Liven chair apart.

All individual components are designed for maximum functionality and longevity. The distinctive shape of the armrests are produced in high quality die-cast aluminium finished off in chrome or polished finish.







The Liven chair accentuates the prestigious interior of an executive room.

Its bold characteristic reflects the true values of the person sitting on it while creating a harmonious integration with the executive desk.







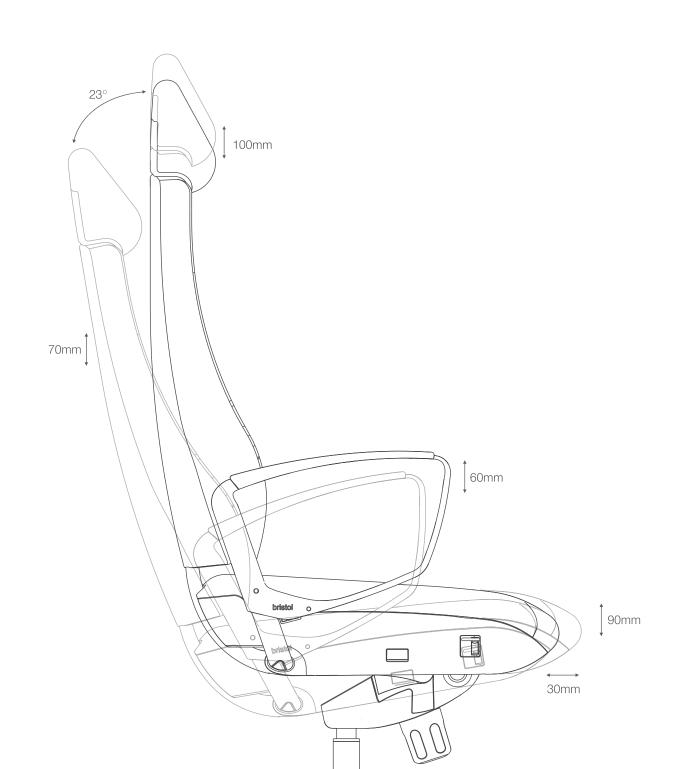
Crafted from thermoplastic polymer and acrylic, the smooth high-gloss black finish of the backrest and seat shell was achieved through a remarkably precise process of polishing. The end result is so purely and continuously black.

It is indeed the dark side.

**FEATURES FEATURES** 

Liven excels in its understated design and appealing comfort. It also conforms to international demands for ergonomic adjustment options.

Liven encompass all adjustment features that are available on a fully ergonomic chair. The seat and backrest tilt synchronously in perfect balance with the body's movement. Backrest lumbar can be set higher or lower to support the spine.



Backrest and headrest shell finish in high gloss black or upholstered. Armrest pad finish in padded upholstered or self-skin polyurethane. Arm frame finish in chrome plated or polish finish. Backrest and seat cushion in single-stitched semi-aniline leather Seat shell finish in high gloss black. Mechanism cover in black or silver smooth powder coating 5-star aluminium die cast

Headrest Height can be adjusted.

Backrest Height can be adjusted incrementally by lifting the backrest up with both hands.

Armrest Height and width can be adjusted.

Seat. . The depth and height of sitting can be adjusted.

base in chrome plated with castors or glides.



An eye for a more discreet approach: arm frame side cover in plush semi-aniline leather.



FEATURES FEATURES



The brushed metal finish reflects a modern yet sophisticated feel.

\* For Malaysia only



Armrest in padded leather upholstery.



Armrest in moulded polyurethane foam.



Optional 4D Soul armrest in chrome or powder coated finish.



With carefully stitched seams, they accentuates the details and quality that the eyes perceive.





The levers are self-explanatory. Every function is visible, nothing is concealed.



The Liven chair is available in different variants:
 as an executive chair, a conference chair
 and as a visitor chair. If the Liven chair is
 being used as a conference chair in rows,
 auto-return mechanism with a five-star base
 with glide is recommended for orderly rows but then with a fixed seat height.









As for the medium and low back Liven chair, half back shell is available for a more distinctive appeal.



High back. Armrests in moulded polyurethane foam. Cover in fabric. Arm frame highly polished. Five-star Talk base with castors.



Medium back. With armrests.

Cover in leather. Arm frame chromed-plated.

Powder-coated cantilever base with glides.



Low back. Without armrests.

Cover in PVC.

Powder-coated cantilever base with glides.



High back. Cover in leather.

Arm frame and five-star Talk base in black chrome finish.



The Liven has been designed as a broad product family for furnishing all areas within a company. The clear, well thought-out concept of individual assemblies allows the same components to be incorporated in different types of chairs. For example, the seat shells of the swivel chairs and the cantilever chairs are identical.

The model groups offer a wide selection of surface finishes, base options and upholstery materials that accentuates the different levels of hierarchy in an organization.

# Liven

# Product Overview



4-L6FH-L063-L071-C191

- highback



4-L6UFH-L063-L071-C191

- highback



4-L6FM-L063-L071-C191

- midback



4-L6UFM-L063-L071-C191

- midback



4-L6HM-L063-L071-C191

- midback



4-L6UHM-L063-L071-C191

- midback



4-L6HL-L063-L071-C191

- lowback



4-L6UHL-L063-L071-C191

- lowback

	- fighback - shell completely visible	- shell completely upholstered	- middack - shell completely visible	- filidback - shell completely upholstered	- midback - half shell visible	- midback - half shell completely upholstered	- lowback - half shell visible	- lowback - half shell completely upholstered
Backshell finish Black / White White : MOQ 1000 chairs	• / 0	<b>-</b> / <b>-</b>	• / 0	<b>-</b> / <b>-</b>	• / 0	<b>-</b> / <b>-</b>	• / 0	<b>-</b> / <b>-</b>
Chromed Aluminum Base Talk / Crown	• / 0	• / 0	• / 0	• / 0	• / 0	• / 0	• / 0	• / 0
Plastic Base Team	-	_	o	o	o	0	0	o
Arm pad finish Upholstered / Selfskin	• / 0	• / 0	• / 0	• / 0	• / 0	• / 0	• / 0	• / 0
Arm frame finish Chromed / Polished	• / 0	• / 0	• / 0	• / 0	• / 0	• / 0	• / 0	• / 0
Mechanism finish Silver Smooth / Black	• / 0	• / 0	• / 0	• / 0	• / 0	• / 0	• / 0	• / 0
Auto return mechanism with Talk base (Glide)	-	-	o	0	o	0	0	o
Armrest side cover	o	0	ο	o	o	0	o	o
Seat depth adjustment	•	•	•	•	•	•	•	•
Multi lock tilting	•	•	•	•	•	•	•	•

## Liven

### **Product Overview**



-L063

- cantilever mid - shell completely upholstered



- cantilever mid

upho**l**stered

- half shell completely

-L063



- cantilever mid

visible

- shell completely

4-L6CFM-0000-L071 4-L6CHM-0000-L071 -L063



-L063

- cantilever mid

- half shell visible

4-L6CHL-0000-L071 -L063

- cantilever low

- half shell visible





- cantilever low

upholstered

- half shell completely

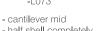
4-L6CUHL-0000-L071 -L063 -L073







-L073



- cantilever mid - half shell completely - cantilever mid - half shell visible

-L073



- cantilever low

upholstered

-L073 -L073

- half shell completely

	- Cantilever low
/	- half shell visible

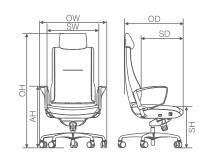
Backshell finish Black / White White : MOQ 1000 chairs	-/-	-/-	• / 0	• / 0	• / 0	-/-	• / 0	-/-	-/-	• / 0	-/-	• / 0
Tubular steel frame Black / Chrome	• / 0	• / 0	• / 0	• / 0	• / 0	• / 0	• / 0	• / 0	• / 0	• / 0	• / 0	• / 0
Arm pad finish Upholstered / Selfskin	• / 0	• / 0	• / 0	• / 0	• / 0	• / 0	-/-	<b>-</b> / -	<b>-</b> / -	<b>-</b> / <b>-</b>	<b>-</b> / <b>-</b>	<b>-/-</b>
Arm frame finish Chromed / Polished	• / 0	• / 0	• / 0	• / 0	• / 0	• / 0	-/-	— / —	-/-	— / —	-/-	— / —
Armrest side cover	0	0	0	0	0	0	_	_	_	_	_	_

.......

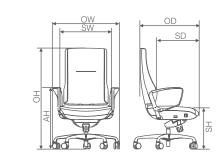
Standard

Option

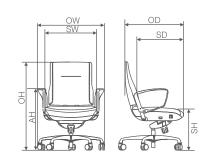
- Not Available



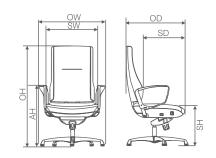
OW 666-726 OH 1150-1410 AH 615-675 OD 592 SW 510-570 SD 450-480 SH 395-485



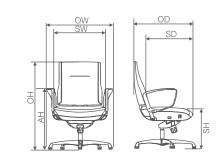
OW 666-726 OH 1020-1180 AH 615-675 OD 592 SW 510-570 SD 450-480 SH 395-485



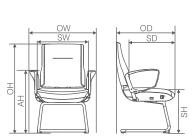
OW 666-726 OH 920-1080 AH 615-675 OD 592 SW 510-570 SD 450-480 SH 395-485



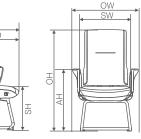
OW 666-726 OH 1035-1105 AH 655-715 OD 592 SW 510-570 SD 450 SH 425



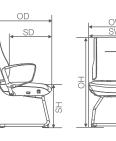
OW 666-726 OH 915-985 AH 655-715 OD 598 SW 510-570 SD 450 SH 425

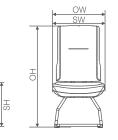


OW 666-726 OH 935-1005 AH 644-704 OD 601 SW 510-570 SD 450 SH 440



OW 666-726 OH 1052-1122 AH 644-704 OD 595 SW 510-570 SD 450 SH 440







OW 527 OH 1052 OD 587 SW 527 SD 450 SH 440

OW 527 OH 935 OD 593 SW 527 SD 450 SH 440